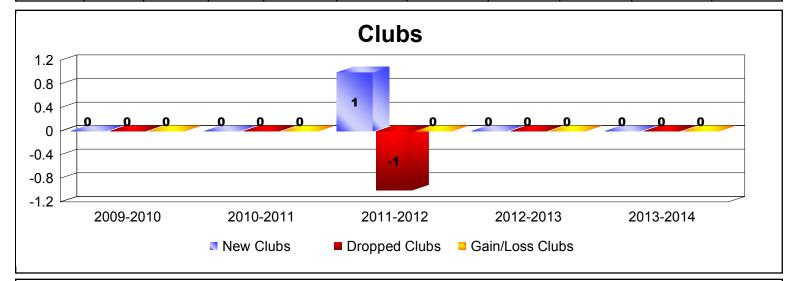
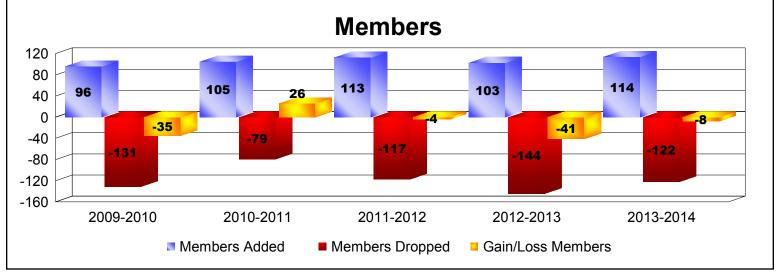
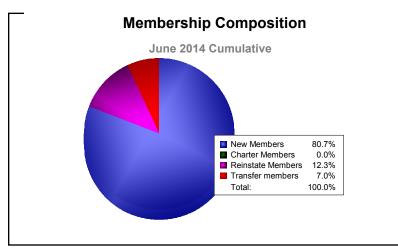
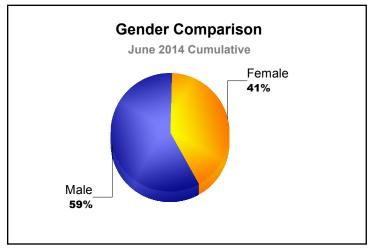
District N 4 As of June 2014 Cumulative

Year	New Clubs	Dropped Clubs	Gain/ Loss Clubs	New Members	Charter Members	Reinstate Members	Transfer Members	Total Member Added	Total Members Dropped	Gain/ Loss Members
2009-2010	0	0	0	86	0	3	7	96	-131	-35
2010-2011	0	0	0	100	0	4	1	105	-79	26
2011-2012	1	-1	0	78	26	5	4	113	-117	-4
2012-2013	0	0	0	99	0	2	2	103	-144	-41
2013-2014	0	0	0	92	0	14	8	114	-122	-8
Average	0	0	0	91	5	6	4	106	-119	-12









MBR0065 Page 1 of 1 9/2/2014 12:31:10PM